



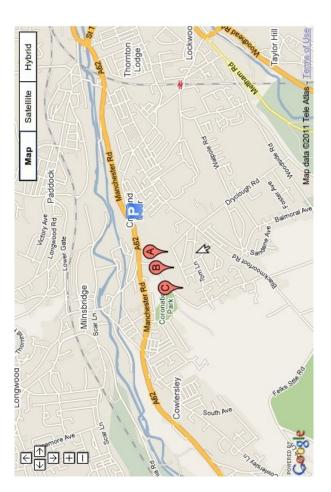
## **Crosland Moor Quarry**


Crosland Moor Quarry, a small urban-ish venue consisting of a number of small quarries. End Buttress is the best area, especially on sunny afternoons and evenings, with 4 notable problems (18, 19, 20 & 21).



## ACCESS

From the A62 Manchester Road leaving Huddersfield take the B6107 Blackmoorfoot Road. Take the right turn onto Ivy Street and park up at the bottom of the road. There is a path that goes left and down behind the playing fields that leads to the quarries.





Sector A - Left Quarry - Hidden behind some saplings are:

1) **Font 3** The blunt paint streaked arête


2) Font 3 The 2 thin cracks leading to a wider crack on the

right.



4) **BROKEN WALL - VD 3c** The wall to the right, lots of options.
5) **BILLY THE NOSE - Font 5+**Starting on sandy pockets reach to the sharp holds on the overhang, go through the middle of the overhang and finish with a

mantle.



- 6) Font 4 Small pockets up the
- wall
  7) Font 3 Traverse the wall from left to right.
  - 8) Font 3 Twin cracks to the ledge, escape right.

9) Font 4 The rightwards pointing flakes to the ledge then escape right again





11) DROP OUT SLAB MIDDLE -Font 3 The left edge of the slab 10) DROP OUT SLAB LEFT -

Font 3 The middle of the slab



12) Font 4 The overhang above the slab, finish on the slopers

13) Font 3 The righthand side of the overhang

14) Font 5+ The centre of the

wall and overhang 15) **Font 3** The right edge of the overhang using the nice sharp



17) Font 4 The arete to the right immediate left of the of the crack 16) Font 3 The wall to the of the crack

The middle of the smooth wall, no 18) BLANK WALL - Font 6b+ aretes after the ledge.

(not the tree as the image would 19) Font 5+ The wall using the crack, ledge and then the flake suggest!).



20) **Font 6a** The arete 21) **Font 6c** A sit start to problem

22. From the pocket, go right to the bottom crack

sharp crimp and the side pull to 22) Font 6a Eliminate, use the reach the break.

23) **Font 3** The wall and crack. 24) **Font 3** The wall.

## Bouldering Guides KirkleesClimbing

http://www.kirkleesclimbing.co.uk